
# ROMABIO

# VELATURA MINERALWASH

for an INTERIOR LIMEWASH LOOK



### **PRODUCT FEATURES**

- Perfect for PROs and DIYers
- No primer needed
- Neutral base that can be custom tinted
- Brush-applied in two easy steps
- Decorative, flat finish for artistic effects
- Toxin-free, Zero-VOC, and environmentally friendly
- Multiple applicators can work the same wall and achieve similar effects
- Recommended in bedrooms, living rooms, and other common areas

"Velatura Mineralwash is a great formulation. I've used similar products but this is by far the most versatile product I have applied. I also love that it is natural, authentic mineral-based paint and doesn't have the smells and off-gassing either."

~ Hans Cook, Reflections of Italy



### VELATURA MINERALWASH

### for an INTERIOR LIMEWASH LOOK

#### **COLORS & APPLICATION**

- Neutral base that can be custom tinted
- For medium to darker colors, the same color can be used for the 1st and 2nd coats.
- For whites and lighter colors, use a slightly darker color shade for the 1st coat vs. the 2nd coat to create more tonal variation and movement effects.

#### SIZES AVAILABLE

1L SKU: VMW-BIANCO-NB-1L
2.5L SKU: VMW-BIANCO-NB-2.5L
15L SKU: VMW-BIANCO-NB-15L

#### **COVERAGE**

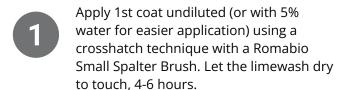
- 1L/1 qt. approximately 100 140 sq/ft\*
- 2.5L/.67 gal. approximately 250 350 sq/ft\*
- 15L/4 gal. approximately 1,500 2,100 sq/ft\*

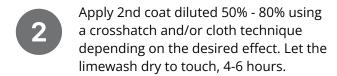
<sup>\*</sup>Based on average absorption (actual coverage will vary depending upon application method, surface texture, and absorption)

RECOMMENDED DILUTION		
2nd coat ONLY	1L/1QT	2.5L/0.67GAL
50%	500ml	1.25L
80%	800ml	2L

#### APPLICATION ON INTERIOR DRYWALL

No primer needed. Mix product thoroughly before use.





Velatura Mineralwash allows time to artistically work the paint into the wall surface but it's ideal to maintain a wet edge. When cutting in, make sure to work the paint progressively to not show lines.

#### **HELPFUL TIPS**

- Work in small sections to keep a wet edge and allow more movement
- Test dilution rates to get the artistic look you want
- Use drop cloths during 2nd coat since the higher dilution splatters more.





Scan to Learn More